Seattle Market Report

May 2024 Seattle Single Family

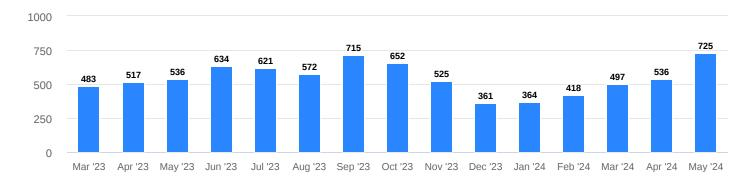


April Jeong-Callies Broker 3608886141 april.jeong@compass.com

	MAY 2024	CHANGE FROM APR 2024	CHANGE FROM MAY 2023
Homes sold	570	↑ 27%	↑ 16%
Homes for sale	725	1 35%	1 35%
Median days on market	6	↓0%	↓ 0%
Median price per square foot	\$581	1 .6%	↑ 7.7%
Months of inventory	1.3	↑ 6.8%	↑ 17%
Median sold price	\$1,057,000	1 2.8%	↑ 6.2%
Homes under contract	494	↓ 16%	↓ 8.3%

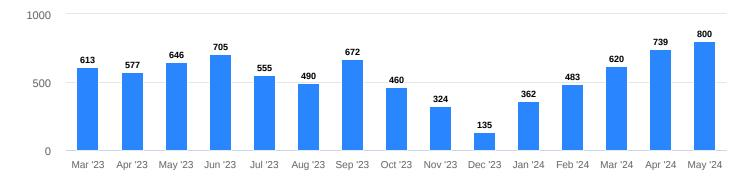
Homes for sale

Number of homes listed for sale, end of month

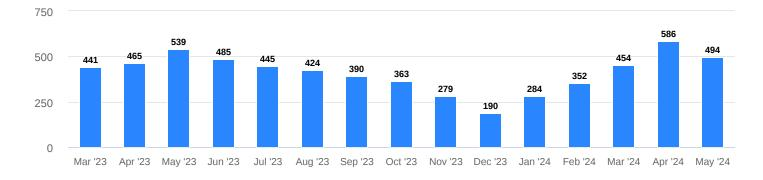


New listings

Number of homes newly listed for sale, during the month



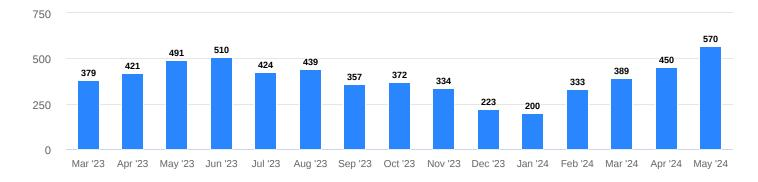
Homes under contract



Number of homes that went into contract

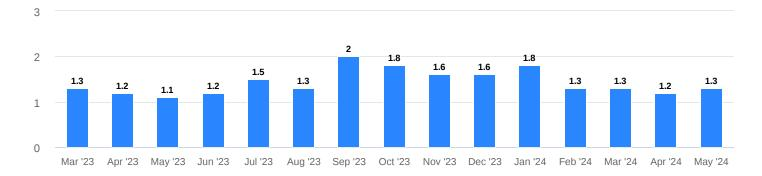
Homes sold

Number of homes sold

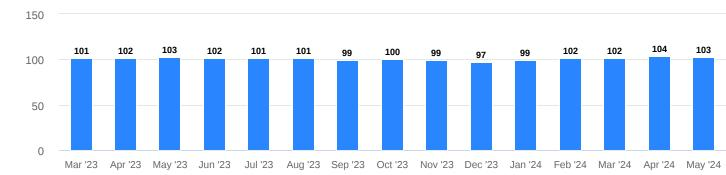


Months of inventory

Months of inventory based on sold listings



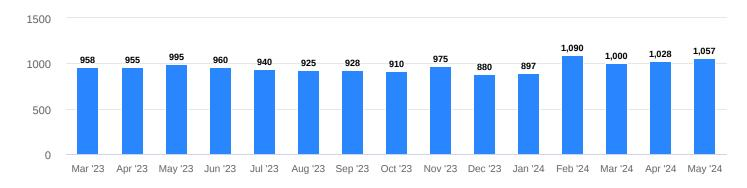
Sold/List Price %



Sold price/original list price %

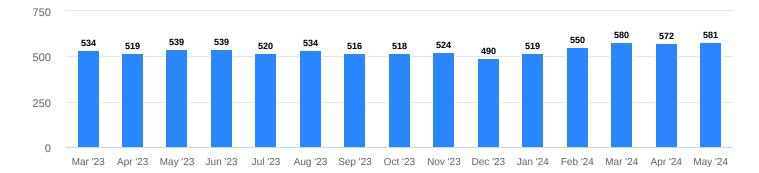
Median sold price

Median price of sold homes (in 1000s)

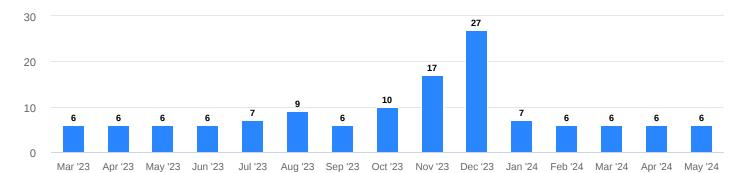


Median price per square foot

Median price per square foot of sold homes



Median days on market



Median days on market of sold listings

Compass Washington, LLC is a real estate broker licensed by the State of Washington, and makes no representations or warranties, express or implied, with respect to current or future market conditions, or prices of residential properties at the time of this report or in the future. All information herein is intended for informational purposes only and no warranty, express or implied, is made or should be assumed regarding the accuracy, adequacy, completeness, legality, reliability, merchantability or fitness for a particular purpose of any information, in whole or in part, contained herein. Compass shall not be deemed to be providing legal, accounting or other professional services. This is not intended to solicit the purchase or sale of any property. Equal Housing Opportunity. Report published based on the following data sources: seattle_nwmls_grid, portland_or_rmls, portland_or_rmls_reso, seattle_yakima. The report includes data from the Seattle, Eastside, & Greater Puget Sound region, and the following counties: King County, with the following property types: Single Family; over the last 15 months preceding June 13th, 2024.

COMPASS